Always there to help you 始终如一地为您提供帮助

Register your product and get support at 请登录以下网址并得到相应的帮助 www.philips.com/welcome





ClearTouch

GC536 GC534 GC532

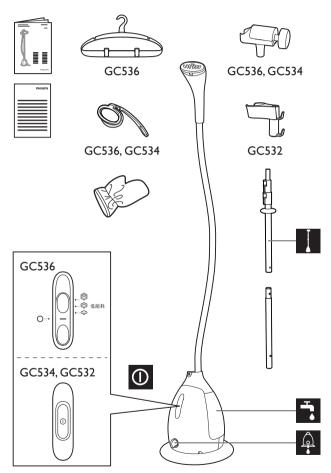
User manual

用户手册

PHILIPS

3	GC536, GC534 15
4	16
A 6	17
11	18
12	?
13	21









GC532

GC536, GC534

GC532





GC536, GC534


















A























EN

Introduction

Congratulations on your purchase and welcome to Philips! To fully benefit from the support that Philips offers, register your product at **www.philips.com/welcome**.

-Important

Read this important information carefully before you use the appliance and save it for future reference.

Danger

 Never immerse the appliance in water or any other liquid, nor rinse it under the tap.

Warning

- Check if the voltage indicated on the appliance corresponds to the local mains voltage before you connect the appliance.
- Do not use the appliance if the plug, the mains cord or the appliance itself shows visible damage, or if the appliance has been dropped or leaks.
- Do not connect the appliance to a direct current supply.
- Always return the appliance to a service centre authorised by Philips for examination or repair. Do not attempt to repair the appliance yourself, otherwise the guarantee becomes invalid.
- If the mains cord is damaged you must have it replaced by Philips, a service centre authorised by Philips or similarly qualified persons in order to avoid a hazard.
- Never leave the appliance unattended when it is connected to the mains.
- This appliance can be used by children aged from 8 years and above and persons with reduced physical, sensory or mental capabilities or lack of experience and knowledge if they have been given supervision or instruction concerning use of the appliance in a safe way and understand the hazards involved.
- When you have finished steaming, when you fill or empty the water tank, when you perform cleaning and rinsing and when you leave the appliance even for a short while, remove the mains plug from the wall socket.
- Keep the appliance and its mains cord out of reach of children.
- Children should be supervised to ensure that they do not play with the appliance. Cleaning and user maintenance shall not be made by children without supervision.
- Only connect the appliance to an earthed wall socket.
- Do not use the appliance when the water tank is empty.

Caution

- Check the mains cord regularly for possible damage.
- Beware of hot steam and hot water that comes out of the steamer during use. Steam and hot water can cause burns.
- The nozzle of the steamer head can become extremely hot and may cause burns if touched.
- This appliance is intended for household use only.
- Never drag or pull the appliance across the floor.
- Do not place the steamer base on top of table or chair but rather keep the steamer base on the floor during usage duration.
- If the hose forms a U shape, steam condenses in the hose. This causes irregular steam or water droplets to come out of the steamer head.
- Do not let the mains cord come into contact with hot steam when the appliance is in operation.
- Steam may damage or cause discolouration of certain wall or door finishes

Electromagnetic fields (EMF)

This Philips appliance complies with all applicable standards and regulations regarding exposure to electromagnetic fields.

Environment

Do not throw away the appliance with the normal household waste at the end of its life, but hand it in at an official collection point for recycling. By doing this, you help to preserve the environment.



■Guarantee and support

If you need information or support, please visit www.philips.com/support or read the separate worldwide guarantee leaflet.

ZH-S

■简介

感谢您的惠顾,欢迎光临飞利浦!为了您能充分享受飞利浦提供的支持,请在 www.philips.com/welcome 上注册您的产品。

■注意事项■

使用产品之前, 请仔细阅读本重要信息, 并妥善保管以供日后参考。

危险

- 不要将本产品浸入水或其它液体中,也不要在水龙头下冲洗。

警告

- 在将产品连接电源之前,请先检查产品所标电压与当地的供电电 压是否相符。
- 如果插头、电源线或产品本身已经明显损坏,或产品曾坠落或出现渗漏,请勿再使用。
- 切勿将产品连接到直流电源。
- 产品只能送到由飞利浦授权的维修中心检修。不要自己修理产品,否则产品维修保证书将会无效。
- 如果电源软线损坏,为了避免危险,必须由制造商、其维修部或 类似部门的专业人员来更换。
- 在产品接通电源期间,使用者不得离开。
- 本产品适合由 8 岁或以上年龄的儿童以及肢体不健全、感觉或精神上有障碍或缺乏相关经验和知识的人士使用,但前提是有人对他们使用本产品进行监督或指导,以确保他们安全使用,并且让他们明白相关的危害。
- 当完成熨烫、为水箱加水或清空水箱、清洁和冲洗产品以及短时间离开产品时,请从电源插座上拔下电源插头。
- 将产品和电源线放在儿童接触不到的地方。
- 请照看好儿童,本产品不能用于玩耍。不要让儿童在无人监督的情况下进行清洁和保养。
- 产品只能使用带接地线的插座。
- 水箱为空时,请勿使用产品。

注意

- 定期检查电源线是否损坏。
- 在使用过程中,请小心烫中冒出的热蒸汽和热水。蒸汽和热水可能会导致烫伤。
- 当使用器具时要注意防止由于蒸汽和热水喷溅的危险
- 蒸汽挂烫机蒸汽喷头的喷嘴会变得非常烫,如触摸喷嘴,则会导致烫伤。
- 本产品仅限干家用。
- 切勿在地板上拖拉本产品。
- 切勿将蒸汽挂烫机底座放置在桌面或椅子上,使用过程中,请将蒸汽挂烫机底座放在地板上。
- 如果蒸汽输送管处于 U 形状态,则蒸汽会在输送管内冷凝。从而导致蒸汽输出不连贯或蒸汽喷头中滴出水滴。
- 产品工作期间,切勿让电源线与高温蒸汽接触。
- 蒸汽可能损坏或导致某些墙体或门褪色。

电磁场 (EMF)

本飞利浦产品符合所有有关暴露于电磁场的适用标准和法规。

___环保__

- 弃置产品时,请不要将其与一般生活垃圾扔在一起, 应将其交给指定的回收中心,这样做有利于环保。



──保修与服务**■**

如果您需要信息或支持,请访问 www.shop.philips.com/service 或阅读单独的全球保修卡。



EN

Your appliance has been designed to be used with tap water. In case you live in an area with hard water, scale build-up may occur. Therefore, it is recommended to use water without minerals, such as distilled or purified water, to prolong the lifetime of your appliance.

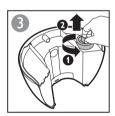
Note: Do not put mineral water, boiled water, perfume, vinegar, starch, descaling agents, ironing aids or other chemicals in the water tank, as they may cause water spitting, brown staining or damage to your appliance.

ZH-S 根据设计,您的产品适合使用自来水。如果您所居住的区域 水质非常硬,将会积聚水垢。因此,建议使用不含矿物质 的水(如蒸馏水或纯净水)以延长产品的使用寿命。

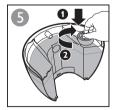
注意: 切勿向水箱中添加矿泉水、开水、香水、醋、淀粉、除垢剂、熨衣剂或其它化学物质, 这些会造成喷水、留下棕色污渍或损坏您的产品。











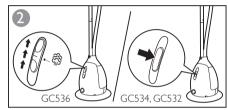


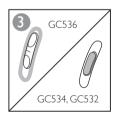


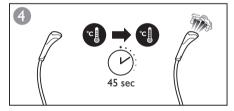
EN Note: (GC536 only) Use 🔝 for faster heat up.

ZH-S 注意: (仅限于 GC536) 使用 ♣ 令加热更迅速。

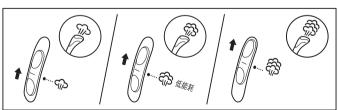








GC536






ENThe steam supply hose becomes warm during steaming.
This is normal.

ZH-S 蒸汽熨烫期间,蒸汽输送管会变热。这是正常的。

- **EN**Tip: When you are steaming, press the steamer head against the garment. At the same time, pull the garment with your other hand to stretch it. To avoid burns, wear the glove provided on the hand with which you are pulling the garment.
- **ZH-S** 提示: 蒸汽熨烫时,请将蒸汽喷头按向衣物。同时,用另一只手拉平衣物。为避免烫伤,给拉衣服的手戴上随附的防烫手套。

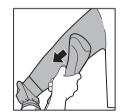














GC536, GC534

ΕN

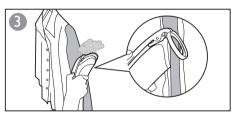
Caution: do not attach or detach the pleat maker while the steam is on or the steamer head is hot.

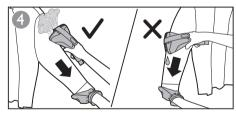


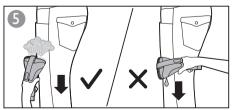


ZH-S

注意: 蒸汽已 打开或蒸汽喷 头很烫时, 不 要安装或拆卸 衣裤褶线夹。











ΕN

Always empty the water tank after use, to prevent scale build-up. Rinse the water tank to remove any deposits.



使用后请务必倒空水箱,以防 止水垢积聚。冲洗水箱以去除 任何残留物。





ΕN

Clean the appliance and wipe any deposits off the steamer head with a damp cloth and a non-abrasive liquid cleaning agent.

Note: Never use scouring pads, abrasive cleaning agents or aggressive liquids such as alcohol, petrol or acetone to clean the appliance.

ZH-S

用湿布和非腐蚀性液体清洁剂 清洁本产品,并擦去蒸汽喷头 中的沉积物。

注意: 切勿使用钢丝绒、研磨性清洁剂或腐蚀性液体(例如酒精、汽油或丙酮)来清洁产品。









ΕN

To maintain optimal steam performance, it is important to remove scales and impurities inside the appliance regularly. Therefore, it is recommended to perform the easy rinse calc-clean process at least once a month. Before you start calc-clean, make sure the water level in the water tank is above 最少 mark, and place the appliance on the floor near a drainage hole.

Caution: Water from the easy rinse hole may be hot after a steaming session. Let the appliance cool down for at least 1 hour.

ZH-S

为了保持最佳的蒸汽熨烫性能,定期去除产品内部的水垢和杂质是很有必要的。

因此,建议您至少每个月进行一次易冲洗 除垢过程。开始除垢前,请确保水箱水位 位于最少标记之上,并将产品置于地板排 水口附近。

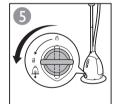
注意:蒸汽熨烫后,从易冲洗孔中流出的水可能会很烫。让产品冷却至少 1 小时。

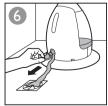




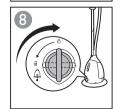




















? EN

Problem	Possible cause	Solution
The appliance produces no steam or irregular steam.	The steamer has not heated up sufficiently,	Let the appliance heat up for approximately 45 seconds. Use 衞 for faster heat up (GC536 only).
	Steam has condensed in the hose.	Lift the steamer head to straighten the hose vertically. This allows any condensation to flow back.
	The water level is below the 最少 level indication or the tank is not inserted properly.	Refill the water tank and insert it properly until you hear a "click" sound.
	Too much scale has built up in the appliance.	Perform easy rinse process. Refer to section.
Water droplets drip from the steamer head or the appliance produces a croaking sound.	You have left the steamer head and/or the steam supply hose in horizontal position for a long time. When the hose forms a U-shape, condensation in	Lift the steamer head to straighten the hose vertically. This allows any condensation to flow back. Lift the steamer head to straighten the hose vertically.
	the hose cannot flow back into the water tank.	This allows any condensation to flow back.
An excessive amount of water drips out of the steamer head when the appliance is heating up.	The water in the appliance is dirty or has been left inside the appliance for a long time.	Perform easy rinse process. Refer to a section.
Water leaks out from the steamer base.	You have not closed the water tank cap or easy rinse knob securely.	Close the water tank cap and easy rinse knob securely.
	The water tank is not inserted properly.	Insert the tank properly until you hear a "click" sound.
A few water droplets come out when the water tank is detached.	This is part of the water inlet design.	This is normal.

? zh-s

问题	可能的原因	解决方法
产品无法产生蒸汽 或产生的蒸汽不 连贯。	蒸汽挂烫机未充分加热。	让产品加热约 45 秒钟。使用 〇 令加热更迅速(仅限于GC536)。
	有蒸汽凝结在输送管内。	垂直提起蒸汽喷头以拉直蒸 汽运送管,这样做可以使冷 凝水回流。
	水位低于 最少 水位标示或 水箱没有正确插入。	为水箱加水,然后正确地 插入直到您听到"咔哒" 一声。
	产品内积聚的水垢太多。	执行易冲洗除垢流程。请参 阅
水滴从蒸汽喷头上 滴下或产品发出咕 噜声。	蒸汽喷头和/或蒸汽输送管 水平摆放了较长时间。	垂直提起蒸汽喷头以拉直蒸 汽运送管,这样做可以使冷 凝水回流。
	当蒸汽输送管处于 U 形状态时,输送管内的冷凝水不能流回水箱中。	垂直提起蒸汽喷头以拉直蒸 汽运送管,这样做可以使冷 凝水回流。
产品加热时有过多 的水从蒸汽喷头中 滴出。	产品中的水变脏或留在产 品内很长时间。	执行易冲洗除垢流程。请参 阅
蒸汽挂烫机底座漏水。	您没有拧紧水箱盖或易冲 洗旋钮。	拧紧水箱盖或易冲洗旋钮。
	水箱没有正确地插入。	正确地插入水箱,直到您听到"咔哒"一声。
拿出水箱时,会有 几滴水流出。	这是注水口设计的 一部分。	这是正常的。





PHILIPS

: 飞利浦蒸汽挂烫机 产品

型목 . GC536 额定电压 : 220V~ : 50Hz 额定频率

额定输入功率: 2000 W 生产日期 : 请见产品本体 : 中国广东珠海 产地

珠海经济特区飞利浦家庭电器有限公司 中国珠海市三灶镇琴石工业区 全国顾客服务热线: 4008 800 008

本产品根据国标 GB4706.1-2005. GB4706.84-2007

PHILIPS

: 飞利浦蒸汽挂烫机 产品

· 《刊用》 宝亏 : GC534 额定电压 : 220V~ 额定频率 额定输入功率: 2000 W

生产日期 : 请见产品本体 产地 : 中国广东珠海

珠海经济特区飞利浦家庭电器有限公司 中国珠海市三灶镇琴石工业区 全国顾客服务热线: 4008 800 008

本产品根据国标 GB4706.1-2005, GB4706.84-2007 制造

PHILIPS

: 飞利浦蒸汽挂烫机 产品

· 內利浦東 : GC532 额定电压 : 220V~ 额定频率 额定输入功率: 1800 W 生产日期 : 请见产品本体 产地 : 中国广东珠海

珠海经济特区飞利浦家庭电器有限公司 中国珠海市三灶镇琴石工业区 全国顾客服务热线: 4008 800 008

本产品根据国标 GB4706.1-2005, GB4706.84-2007 制造



技术规格如有变更, 恕不另行通知。 © 2014 Koninklijke Philips N.V. 保留所有权利。

文件编号: 4239 000 86842



100% recycled paper 100% papier recyclé 100% 循环再造纸